Photon Detector *Preliminary* XP85022

25µm MCP-PMT 32x32 Anode 53 mm Square

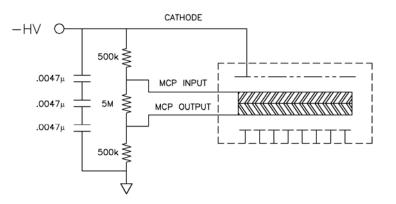
Applications

- ✓ Specialized Medical Imaging
- Ring Imaging Cherenkov
- ✓ High Energy Physics Detectors

Description				
Window material	UV-Glass, Schott 8337B or equivalent			
Photocathode	Bialkali			
Multiplier structure	MCP chevron (2), 25 µm pore, 40:1 L:D ratio			
Anode structure	32×32 array, 1.1 / 1.6 mm (size / pitch)			
Active area	53×53 mm			
Open-area-ratio	80%			

Photocathode characteristics	Min	Тур	Max	Unit
Spectral range:	200		650	nm
Maximum sensitivity at		400		nm
Sensitivity:				
Luminous *	50	60		µA/Im
Blue *	7.5	8.5		µA/ImF
Radiant, at peak		76		mA/W
Quantum Efficiency		24		%
Characteristics	Min	Тур	Max	Unit
Gain *	1×10 ⁵	6×10 ⁵		-
Total anode dark current @ 10 ⁵ gain *		1	5	nA
Rise time		0.6		ns
Pulse width		1.8		ns
Anode uniformity		1 : 1.5	1 : 2.5	

Recommended Voltage Divider (not included)



CAUTION: UNUSED ANODES MUST BE CONNECTED TO GROUND FOR SAFETY AND PROPER TUBE OPERATION

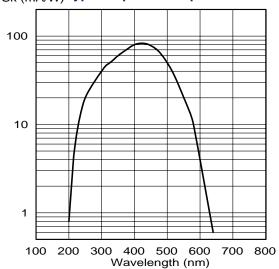
* Characteristic measured and recorded on the test ticket of each tube

PHOTONIS

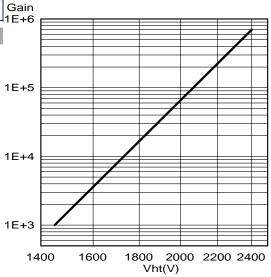




Sk (mA/W) Typical spectral response



Typical gain curve



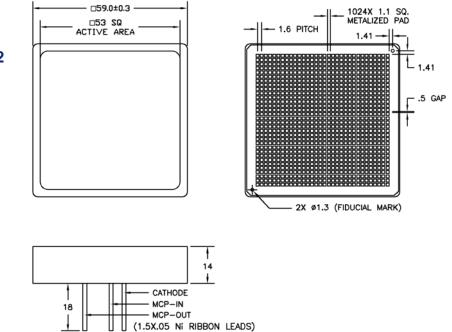
21/05/2009

Photon Detector

XP85022

Outline (dimensions in mm)

XP85022



Mass: 80g

Limiting values	Min	Max	Unit
Cathode to MCP _{in} voltage		500	V
MCP _{in} to MCP _{out} voltage		2000	V
MCP _{out} to Anode voltage		500	V
Average total anode current		3	μA
Ambient temperature: Operating Temperature Storage Temperature (for extended periods)	0 -15	+50 +50	℃ ℃

Warning: Continuous operation at maximum ratings may result in shorter product life or unreliable performance.

The information furnished is believed to be accurate and reliable, but is not guaranteed and is subject to change without notice. No liability is assumed by BURLE INDUSTRIES for its use. Performance data represents typical characteristics and not specifications as actual, individual product performance may vary. Customers should verify that they have the most current BURLE product information before placing orders, and should independently test and evaluate BURLE products for their intended use. No claims or warranties are made as to the application of BURLE products or their suitability or fitness for any particular purpose. This document may not be reproduced, in whole or in part, without the prior written consent of BURLE INDUSTRIES.

